

LAS VEGAS STADIUM

Monthly Report - September 2018







LV Stadium Events Company, LLC

October 29, 2018

Mr. Steve Hill Chairman Las Vegas Stadium Authority c/o Applied Analysis 6385 S. Rainbow Blvd, Ste 105 Las Vegas, NV 89118

Dear Mr. Hill:

Enclosed is StadCo's monthly Project Status Report summarizing progress made on the development of the Las Vegas Stadium.

The Project's completion date remains on schedule. The 21 months remaining until scheduled Substantial Completion will progressively intensify and the master Project schedule will be continually revised and adjusted to manage the Stadium's construction. The more than 15,000 scheduled tasks being tracked are summarized as a Gantt chart on pages 5-6.

The Project also remains within its budget and the uncommitted construction contingency as a percentage of the remaining work to be contracted has continued to grow.

Project expenditures have totaled approximately \$450 million, 27% funded by the public sector and the remaining 73% by StadCo and the Raiders.

More than 75% of the \$763 million in subcontracts awarded have gone to Nevada-based firms. Contracts totaling more than \$127 million have been awarded to 52 individual Small Business Enterprises, 22 of which have received multiple contracts.

In addition to exceeding our local Small Business contracting goal, we are well above our workforce diversity goal of 38% minority and women participation with <u>68%</u> of the construction workforce hours being represented by minority and female workers and 3% represented by veterans.

. Sincerely,

Don C. Webb

Chief Operating Officer







TABLE OF CONTENTS

Certification	1
Project Budget	2
Status of Design Planning	3
Permit Tracker	4
Project Schedule	5
Compliance / SBE	7
Workforce Utilization	29
Additional Information / Updates	35

CERTIFICATION

Pursuant to Article 8, Section 8.1 of the Development Agreement between Clark County Stadium Authority and LV Stadium Events Company, LLC dated March 28, 2018, I hereby certify that the information contained within this "Project Status Report" is true and accurate to the best of my knowledge.

Sincerely,

Don C. Webb Chief Operating Officer LV Stadium Events Company, LLC



Stadium Project Budget Report

LAS VICAS STARIJAS	Initial Budget	Adjustments	Revised Budget	Total Expended	d	Balance	
Raiders Equity Contribution [1]	\$850,000,000	\$40,000,000	\$890,000,000	\$299,764,551	34%	\$590,235,449	66%
Raiders NFL G-4 Contribution [2]	\$200,000,000	\$0	\$200,000,000	\$28,919,255	14%	\$171,080,745	86%
Clark County Bond Proceeds & Room Tax Pay-Go	\$750,000,000	\$0	\$750,000,000	\$119,789,966	16%	\$630,210,034	84%
Other	\$0	\$0	\$0	\$0	0%	\$0	100%
Total Stadium Development Sources	\$1,800,000,000	\$40,000,000	\$1,840,000,000	\$448,473,773	24%	\$1,391,526,227	76%
Stadium Land Acquisition	\$77,780,128	\$12,975	\$77,793,103	\$77,793,103	100%	\$0	0%
Stadium Construction	\$1,334,455,080	\$0	\$1,334,455,080	\$210,397,650	16%	\$1,124,057,430	84%
Stadium Furniture, Fixtures & Equipment	\$122,854,543	\$0	\$122,854,543	\$266,950	0%	\$122,587,593	100%
Stadium Design, Engineering & Soft Costs	\$233,852,243	(\$12,975)	\$233,839,268	\$136,013,466	58%	\$97,825,802	42%
Stadium Utility & Infrastructure Costs	\$31,058,006	\$0	\$31,058,006	\$1,614,731	5%	\$29,443,275	95%
Premium Seating & Marketing Program	\$0	\$40,000,000	\$40,000,000	\$22,387,873	56%	\$17,612,127	44%
Total Stadium Development Uses	\$1,800,000,000	\$40,000,000	\$1,840,000,000	\$448,473,773	24%	\$1,391,526,227	76%

^[1] Includes closed construction debt financing pursuant to Senate Bill 1 (2016 Special Session), Section 36.1(e)(2). Raiders Equity Contribution, above, includes \$40 million in PSL sales used to fund Premium Seating & Marketing Programs.

Excludes:

Off-Site Parking and Parking Shuttle Transportation System Development

Training Center and Team Headquarters Development

The accompanying notes to the financial report, above, are integral to this presentation and should be consulted when reviewing its contents

Summary Notes:

- 1) Initial Budget" is as of March 17, 2018
- 2) "Revised Budget" reflects adjustments under consideration & does not include all costs borne solely by StadCo or the Raiders such as costs of developing the team headquarters and training facilities
- 3) "Expended" is based upon actual costs & accrual estimates booked, including retention amounts withheld, as of October 15, 2018
- 4) "Expended" excludes certain predevelopment costs recovered through bond proceeds at closing
- 5) Excludes StadCo or Raiders payroll costs, legal & similar administrative expenses incidental to Stadium development but borne solely by StadCo or Raiders
- 6) Excludes NFL Relocation Fee
- 7) Excludes Temporary Venue Costs
- 8) Excludes certain costs associated with financing and transactional expenses borne by the Raiders
- 9) Actual Balance on individual Sources may vary from that shown above since certain sources are funded on a reimbursable, rather than advance, basis
- 10) Projections are based upon assumptions and information received from others and therefore actual results may vary and the variations may be material

^[2] Includes approved NFL financing through the G-4 loan program of the NFL.

STATUS OF DESIGN PLANNING

The A/E team delivered Addendum 2 to Permit Package 5 in September. This addendum provides responses to the Clark County plan check comments. Permit Package 5 is the primary construction documents package for the core, shell, reserved seating and back-of-house spaces in the stadium - all areas but the premium spaces such as the clubs, suites and a select few team spaces.

The premium space permit package (Package 6) is being prepared for Plan Check.

Permits received to date include all foundations (Package 2), and all concrete construction permits (Packages 3A & 3B) and the structural steel frame package (Permit Package 4). All structural building permits for the project are now secured.

Upcoming Milestone Dates for Design Deliverables:

October 2018 - Premium Spaces – Permit Package 6 (including Home Team and Raiderette Locker Rooms)

October 2018 - Landscape - Permit Package 6



Phased Building Application

MCCARTHY.

Proposed Permit Packages / Valuations Revised 9/18/2018

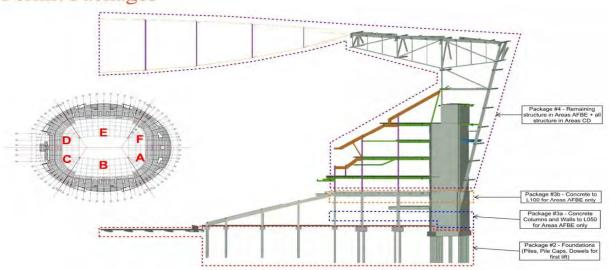


	Iviortenson								
	IT PACKAGE	DESCRIPTION / SCOPE OF WORK	Permit Submission Date (estimates in italics)	Permit Pick-up & Fee Payment Date (estimates in italics)	ANTICIPATED VALUE				
No#	PAC NO	FORESS RESIDEN							
1		EGRESS DESIGN			\$				
2		FIRE PROTECTION REPORT			\$				
		THE TROTECTION REPORT			· · · · · · · · · · · · · · · · · · ·				
3	1	EXCAVATION & GRADING	11/13/2017	12/19/2017	\$12,700,000				
			, , ,	, , , ,	. , , , , , , , , , , , , , , , , , , ,				
4	1a	ON-SITE UTILITIES			\$5,800,000				
5	2	FOUNDATIONS / DEEP UTILITIES	1/10/2018	2/20/2018	\$46,000,000				
		Piles, Pile caps, dowels into first lift							
		CARLE TRUES ANALYSIS REVIEW							
6		CABLE TRUSS ANALYSIS REVIEW							
7	3a	STRUCTURAL FRAME - CONCRETE	3/13/2018	4/6/2018	\$84,000,000				
,	30	Concrete columns & walls to Level 050, Areas AFBE only	3/13/2016	4/0/2018	384,000,000				
		condicte columns & wans to rever 050,741cas741 be only							
8	3b	STRUCTURAL FRAME - CONCRETE	3/19/2018	5/10/2018	\$42,000,000				
		Concrete to Level 0100, Areas AFBE only	, ,	, ,					
9	4	STRUCTURAL FRAME - STEEL / ROOF	4/6/2018	6/22/2018	\$290,200,000				
		Remaining structtre in AFBE & all Areas C & D							
10	5	CONSTRUCTION PACKAGE 5 (Arch,Mech,Elect,Plumb)	7/10/2018	10/31/2018	\$552,200,000				
		Core & Shell Package							
11	6	FINISHES PACKAGE - Premium Spaces	11/1/2018	12/6/2018	\$54,500,000				
11	6	THVISHES PACKAGE - FIEIHIUH Spaces	11/1/2018	12/0/2018	\$34,300,000				
		Ancillary Permits							
		Trailer City permit (Tortoise fees paid with this permit)	10/5/2017	11/9/2017					
		On-site Utility for Trailer City	11/5/2017	11/29/2017					
		DEFERRED SUBMITTALS							
12		CTDUCTUDAL DDECAST SYSTEMS			¢22.400.000				
12		STRUCTURAL PRECAST SYSTEMS			\$32,400,000				
13	-	FIRE SUPRESSION SPRINKLER SYSTEMS			\$10,700,000				
13		TIME SOT RESSION SERIINKEEN STSTEINS	+		310,700,000				
	-		+						
	1	T. Control of the con	1						

1,130,500,000

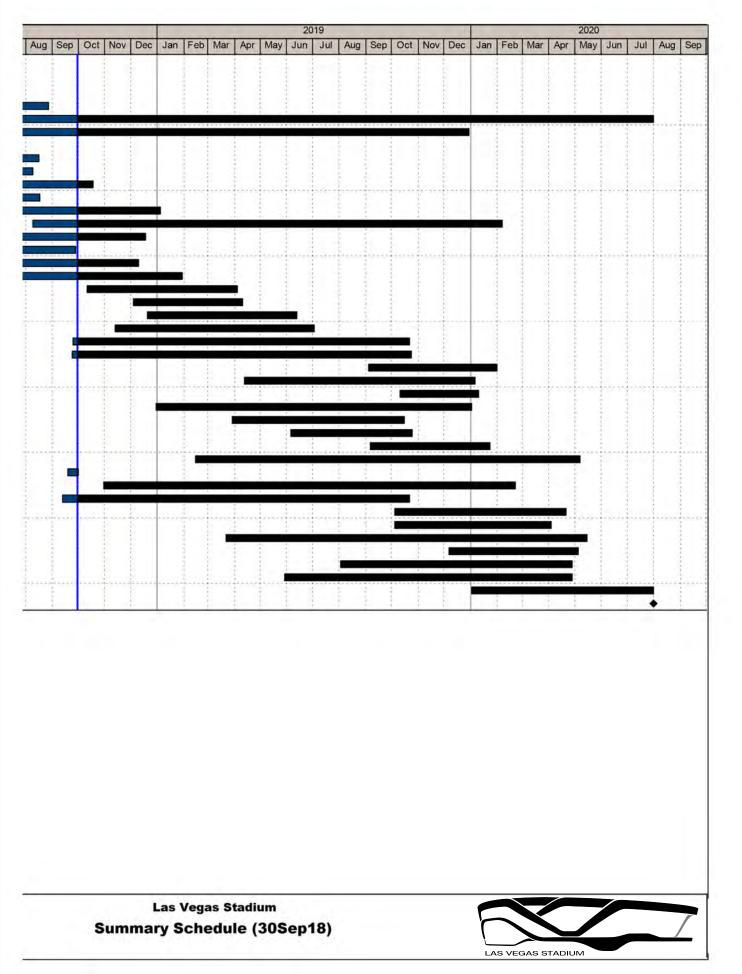
\$

Permit Packages



Permit Tracker

vity ID	Activity Name	Oct Nov Dec Jan Feb Mar Apr May Jun
Summary and	d Milestones	Oct Nov Dec San Feb War Apr Way Sun
S000-8D	Design Summary - Stadium Design to 62.5% GMP	
S000-8D1	Design Summary - Stadium Design to 100% GMP Pricing	
S000-8D2	Design Summary - Stadium Design to 100% CD	
S000-8D3	Design Summary - Design Construction Administration	
S000-8M4	Construction Summary - Mass Excavation	
S000-8N1	Construction Summary - Deep Foundations	
S000-8N2B	Construction Summary - FRP Wall/Mat Foundations	
S000-8N2C	Construction Summary - FRP Spread Footings	
S000-8N3B	Construction Summary - Foundation Walls	
S000-8N5A	Construction Summary - FRP Elev/Esc Pits	
S000-8P1	Construction Summary - Underground Mech/Plumbing & Elec	
S000-8P1E	Construction Summary - Slab on Grade	
S000-8P2B	Construction Summary - FRP Concrete Core Walls	
S000-8P2C	Construction Summary - FRP Columns	
S000-8P2G	Construction Summary - Pan & Joist Decks	
S000-8P4D	Construction Summary - Steel Roof Truss Columns	
S000-8P4	Construction Summary - Steel Structure (Bowl Steel)	
S000-8P4B	Construction Summary - Structural Steel (Long Span at Field Tray)	
S001-8P4D	Construction Summary - Steel Roof Canopy	
S000-8P4F2	Construction Summary - FRP Slab on Metal Deck	
S000-8P4J	Construction Summary - Misc Structural Supports	
S000-8P5G	Construction Summary - Precast Stadia	
S000-8Q1F	Construction Summary - Metal Wall Panels	
S000-8Q2A	Construction Summary - Curtainwall	
SXXN-8Q3C5	Construction Summary - Storefront Glazing System	
S000-8Q3S	Construction Summary - Specialty Entrances Op Doors	
S000-8Q5	Construction Summary - Roof Systems	
SRA0-8Q52		
	Construction Summary - Membrane Roof Systems	
S000-8Q5J	Construction Summary - Roof Specialties & Accessories	
S1B48R13	Construction Summary - Elevators	
S000-8R3	Construction Summary - Escalators	
S1AB1-8S53	Construction Summary - Interior Rough-in	
S000-8T1B	Construction Summary - Mechanical Equipment	
S000-8T7	Construction Summary - Specialty Equipment	
S000-8T7P1	Construction Summary - Sports Equipment	
S000-8U	Construction Summary - Drywall and Interior Finishes	
S000-8U8	Construction Summary - Specialties	
S000-8U9	Construction Summary - Seating	
S000-8V	Construction Summary - Site Improvements	
S000-8X31	Construction Summary - Project Close-out	
L001-1A50	Substantial Completion	
	ummary Actual Work	17150004-2018.10.07; LVS - Raiders Summary
◆ Milestone		Schedule Data Date: 30-Sep-18



COMPLIANCE / SBE

In accordance with Section 31.5-6 of the Southern Nevada Tourism Improvement Act, Mortenson | McCarthy Las Vegas Stadium, A Joint Venture ("MMcJV") is following the process described below for verification of SBE Contractors.

SBE Contractors apply through the mmcjvlv.com website under the vendors tab. Those seeking certification as a qualified SBE contractor will then fill out and submit a self-certification form, whereas they attest to meeting the criteria for small local business classification denoted in the Senate Bill. The MMcJV Community Benefits Coordinator then reviews the information provided and utilizes the Nevada Secretary of State website: https://www.nvsos.gov/sos to verify the Act's requirements 31.5-2 section a, b, & c in regards to principal place of business, duration of business license, and that the required business license is current. Upon approval of these criteria, MMcJV will then give the contractor the designation of SBE. If firms do not meet the criteria or don't complete the process, they are not classified as SBE. A listing of all approved SBE's, or any of the above records can be provided upon request.



Worker Appreciation Lunch held on September 27, 2018.







DATE: September 19, 2018

FROM: Lynn R. Littlejohn

RE: Las Vegas Stadium

Community Benefits Plan Report - August 2018

SBE Program

• The SBE project goal is 15%.

- The current SBE participation is 17%.
- Approximately \$763 million dollars of work has been awarded with \$127 million committed to SBE firms.
- 52 different SBE firms have been awarded work on the project; 22 with multiple contracts.
- 13 different WMBE firms have been awarded work.
- 76% of the firms awarded work are Nevada based.

Workforce Diversity

- The workforce goal is 38% minority and female.
- The goal is expressed as a percentage of work hours.
- The workforce participation is 68% minority/female and 3% veteran with approximately 513,257 hours worked through August.

Community Engagement and Outreach

- Proposal solicitation notices are sent to community organizations.
- Construction updates are provided to the surrounding neighborhood informing them of major construction activity.
- Sponsor of the Society of Women Engineers Summer Camp.
- Participated in the WBEC 2018 Annual Corporate Connection Dine Around.

Attached are the SBE and workforce participation reports.



cc	State	Subcontractor	Scope of Work	SBE/Other		g Contract Amount	Original SBE \$ Commitment		
	NV	Lewis K. Construction	Fencing Repairs	SBE	s	19,360	\$	19,36	
	NV	Nevada Water Trucks	Track Out Pad Installation	SBE	s	10,000	\$	10,00	
	NV	Amazon Masonry	Dust Control	SBE/MBE	s	10,000	s	10,00	
	NV	Tab Contractors, Inc.	Trailer Set-up & Geotech Fault Study	Other	s	748,450	s	490,56	
	NV	Boulder Sand & Gravel	Aggregates	SBE					
	NV	Donovan Bros. Trucking	Trucking	SBE					
	NV	JS & S Surveying	Surveying	SBE/MBE					
	NV	M Con	Utilities	SBE/MBE					
	NV	Olson Precast Co.	Concrete Manhole	SBE					
	NV	Acme Electric	Street Light Repairs	Other					
	NV	Nevada Tap Master	Hot Taps	SBE					
	NV	Merli Concrete Pumping	Box Culvert - Concrete Pump	SBE					
	NV	National Trench Safety	Traffic Control	Other					
	NV	Wells Cargo	Cold Mix, Reject Sand, Rock	Other					
	NV	HD White Cap	Equipment Rental	Other					
	NV	Cashman Equipment	Equipment Rental	Other					
	NV	Sunstate	Sewer & Water Materials	Other					
	NV	Ferguson Waterworks	Equipment Rental	Other					
	NV	United Rentals	Concrete	Other					
	NV	Nevada Ready Mix	Equipment Rental	Other					

Original SBE Commitment %	Cur	rent Contract \$ Amount	SBE %	arded SBE articipation	Other	\$Participation	Ad	tual SBE \$ Paid	Ac	tual Other \$ Paid
100%	\$	21,838	100%	\$ 21,838			\$	21,838	\$	7
100%	\$	9,903	100%	\$ 9,903			\$	9,903	\$	÷
100%	\$	11,495	100%	\$ 11,495			\$	11,495	\$	-
66%	\$	908,200	69%						\$	862,790
				\$ 10,900			\$	9,815		
				\$ 7,267						
				\$ 28,190			\$	20,088		
				\$ 402,693			\$	401,133		
				\$ 14,738			\$	14,738		
					\$	4,033	\$	-	\$	4,033
				\$ 1,560			\$	1,560		
				\$ 595			\$	595		
					\$	11,767			\$	11,767
					\$	3,090			\$	3,090
					\$	9,536			\$	9,536
					\$	5,016			\$	5,016
					\$	1,793			\$	1,793
					\$	84,388			\$	84,388
					\$	20,386			\$	20,386
					\$	7,954			\$	7,954



СС	State	Subcontractor	Scope of Work	SBE/Other	C	Orig Contract \$ Amount		Original SBE Commitment
	NV	Ahern Rentals	Trucking Materials	Other				
	NV	Werdco	Trucking Materials	Other				
	NV	Diaz Trucking	Trucking Materials	Other				
	NV	Boulder Sand & Gravel	Туре II	SBE				
	NV	Hernandez Trucking	Trucking Materials	Other				
	NV	HD Barricade	Traffic Control	Other				
	NV	MMC, Inc.	Vactoring	Other				
	NV	A-1 Concrete Cutting	Saw Cutting/Core Drilling/Demo	SBE/MBE				
	NV	Wells Cargo, Inc.	Asphalt Paving	Other				
	NV	Nevada Water Trucks	SWPPP & Dust Control Services	SBE	\$	494,460	s	494,46
	NV	Cashman Professional	Photography	SBE	\$	37,800	s	37,80
	NV	Eros Environmental	SWPPP Inspections	SBE	\$	18,195	\$	18,19
	NV	Preventive Measures	Site Security	SBE	s	100,000	\$	100,00
1.01	WI	Merrill Iron & Steel	Structural Steel	Other	s	179,413,551	\$	26,912,03
	тх	Derr & Isbell Construction	Steel Erection	Other				
	NV	Reliable Crane Service	Crane Operation & Maintenance	SBE				
	NV	Reliable Crane Service	Crane Services	SBE				
	NV	Trinity Land Survey	Box Culvert - Survey	SBE/WBE				
	NV	Union Erectors, LLC	Steel Erection	SBE				
	NV	Steel Partners	Stair Supply	SBE				

Original SBE Commitment %	Cı	rrent Contract \$ Amount	SBE %	Av \$P	varded SBE articipation	Other	r \$Participation	ctual SBE \$ Paid	A	Actual Other \$ Paid
						\$	2,474		\$	2,474
						\$	2,764		\$	2,764
						\$	385		\$	385
				\$	7,717			\$ 7,717	\$	+
						\$	2,026		\$	2,026
						\$	8,575		\$	8,575
						\$	10,000		\$	1,950
				\$	75,000			\$ 360	\$	-
						\$	31,200		\$	29,640
100%	\$	964,444	100%	\$	964,444			\$ 621,974	\$	ė
100%	\$	37,800	100%	\$	37,800			\$ 450		
100%	\$	18,195	100%	\$	18,195			\$ 4,395		
100%	\$	100,000	100%	\$	100,000			\$ 60,133		
15%	\$	179,413,551	22%						\$	21,763,719
						\$	78,613,203		\$	7,928,987
				\$	7,500,000					
				\$	9,900					
				\$	1,000,000					
				\$	2,500,000					
				\$	600,000					



cc	State	Subcontractor	Scope of Work	SBE/Other	Orig Contract \$ Amount	Original SBE \$ Commitment
	1L	Chicago Metal Rolled Products	Rolled Materials	Other		
	WI	Computerized Structural Design	Connection Design Services	Other		
	NV	Hershberger Bros Welding	Misc. Fabrication Services	SBE/DVBE		
	ОК	Hilti	Anchors/Anchor Rods	Other		
	JL.	Atlas Tube	HSS Tube & Pipe	Other		
	IL	Infra Metals	W, HSS, Plate, Raw Materials	Other		
	TX	Madden Bolt Corp.	Anchor Rod Assemblies	Other		
	ОН	Nelson Stud Welding	Weld Studs	Other		
	AR	Nucor Yamato Steel	WF Beams, Raw Material	Other		
	KS	Steel & Pipe Supply	W, HSS, Plate, Raw Materials	Other		
	IN	Steel Dynamics	W, C, L, Raw Materials	Other		
	IN	Aarbee Structures	Detailing Services	Other		
	IA	Kloeckner Metals - Dubuque	Material Supplier	Other		
	JL	Kloeckner Metals - Chicago	Material Supplier	Other		
	SE	SSAB/IPSCO	Material Supplier	Other		
	IL	Tubular Steel	Material Supplier	Other	-	
	NV	Fasco	Fastener Supply & Delivery	SBE		
	NV	Mori Consulting	Raw Material Procurement	SBE		
	IN	Triad Metals International	Raw Material Supply	Other		
	AL	Saginaw Pipe Company	Raw Material Supply	Other		
	со	Brown Strauss Co.	Raw Material Supply	Other		
	(L	Leeco Steel, LLC	Raw Material Supply	Other		
	sc	Nucor Steel Berkeley	Raw Material	Other		
	sc	Erico International Corp.	Fasteners	Other		
	IL.	O'Brian Steel Service Co.	Raw Material	Other		
	PA	PPG Industries	Raw Material	Other		
	WA	Corona Stud & Deck	Deck Supply & Installation	Other		

Original SBE Commitment %	Current Contract \$ Amount	SBE %	Awarded SBE \$Participation	Other \$Participation	Actual SBE \$ Paid	Actual Other \$ Paid
				\$ 25,000		\$ 22,420
				\$ 289,438		
			\$ 300,000		\$ 100,013	
				\$ 16,193		\$ 14,410
				\$ 283,882		\$ 283,882
				\$ 85,047		\$ 85,047
				\$ 3,000		\$ 2,314
				\$ 10,000		\$ 8,961
				\$ 3,000,000		\$ 1,251,763
				\$ 62,319		\$ 62,319
				\$ 53,395		\$ 53,395
				\$ 5,770,634		\$ 1,274,873
				\$ 56,336		\$ 42,781
				\$ 60,000		\$ 53,355
				\$ 2,500,000		\$ 1,978,015
				\$ 2,177,060		\$ 2,177,060
			\$ 1,138,900		\$ 34,781	
			\$ 13,000,000		\$ 4,224,088	
				\$ 100,000		\$ 66,078
				\$ 15,000		\$ 6,605
				\$ 200,000		\$ 31,036
				\$ 280,411		\$ 280,411
				\$ 100,000		\$ 90,138
				\$ 40,000		\$ 37,473
				\$ 158,708		\$ 158,708
				\$ 317,276		\$ 259,682
				\$ 5,446,026		



СС	State	Subcontractor	Scope of Work	SBE/Other	C	rig Contract \$ Amount	Original SBE \$ Commitment	
	TX	Universal Steel America	Material Supplier	Other				
	ĬL.	Black Diamond Pipe & Tube	Raw Material Supply	Other				
	sc	Con-Serv Inc.	Raw Material Supply	Other				
	ОН	Kenilworth Steel Co.	Raw Material Supply	Other				
	IL	Kloeckner Metals	Steel Plate, Raw Materials	Other				
	МО	Tubular Steel	HSS Tube & Raw Materials	Other				
	CA	West Coast Inspections	Shop Inspection Services	Other				
1.02a	NJ	Vector-Foiltec	ETF Roofing System	Other	\$	29,701,944	\$	4,275,00
1.02b	VA	Freyssinet, Inc.	Cable Net Roof Support	Other	\$	31,600,000	\$	3,440,30
1.025	СН	Fatzer AG	Manufacture & Supply of Fully Locked coil Ropes	Other	*	51,000,000		V11-10101
	DE	Bollinger & Grohmann International		Other				
	МО	Thornton Tomasetti	Structural Engineering	Other				
	NV	Kordt Engineering	PE Services of Permanent Works	SBE				
1.03	NV	Sunstate Companies, LLC	PreCast	Other	\$	25,129,767	\$	3,769,46
1.04/1.05	MN	Harris Companies	Mechanical & Plumbing	Other	\$	121,500,000	\$	18,225,00
1.04/1.05	NV	Maui One Excavating	Trenching, Excating &	SBE/MBE	, a	121,300,000	Ψ.	10,223,0
	NV	Lone Mountain Excavation	Hauling Site Prep	Other				
	NV	Trinity Land Survey	Box Culvert - Survey	SBE/WBE				
	NV	C-Los Industries	Warehouse Lease to Erect Oval Mock-up	MBE				
	NV	Mechanical Equipment Reps	IT AC Units	MBE				
	NV	Corporate Air Mechanical Services	Pump Skids & Heat Exchangers	SBE				
	NV	Corporate Air Mechanical Services		SBE				
	NV	Corporate Air Mechanical Services	7 Boilers	SBE				
	NV	Corporate Air Mechanical Services	Supplies - Fans & PCU's	SBE				
	NV	Corporate Air Mechanical Services	Electric Water Heaters & Storage Tanks	SBE				
	NV	LTSA, LLC	Furnish & Install BAS	SBE				

Original SBE Commitment %	Current Contract \$ Amount	SBE %	Awarded SBE \$Participation	Other \$Participation	Actual SBE \$ Paid	Actual Other \$ Paid
				\$ 50,000		\$ 13,118
				\$ 86,563		\$ 86,563
				\$ 11,867		\$ 11,867
				\$ 14,123		\$ 14,123
				\$ 60,000		
				\$ 1,750,000		\$ 1,539,478
				\$ 55,188		\$ 44,96
14%	\$ 29,701,944	14%	\$ 4,275,000			\$ 1,142,139
11%	\$ 31,600,000	11%	\$ 3,385,500			\$ 3,309,32
				\$ 3,419,258		\$ 1,163,61
				\$ 385,578		\$ 217,19
				\$ 85,000		\$ 25,00
			\$ 54,800		\$ 11,400	
15%	\$ 25,129,767	15%	\$ 3,769,465			\$ 3,819,27
15%	\$ 125,396,604	12%	\$ 3,830,451			\$ 4,945,87
			\$ 1,572,804		\$ 788,043	
				\$ 628,867		\$ 281,07
			\$ 50,000		\$ 12,412	
			\$ 5,000			
			\$ 246,431			
			\$ 926,310			
			\$ 568,832			
			\$ 403,133			
			\$ 1,671,525			
			\$ 181,418			
			\$ 2,760,826			



cc	State	Subcontractor	Scope of Work	SBE/Other	0	rig Contract \$ Amount		Priginal SBE Commitment
14.4	NV	LTSA, LLC	Furnish air Handling Units	SBE				
1.06	NV	Gephart/Morse	Electrical	Other	s	85,793,108	S	13,087,75
	NV	Morse Electric	Excavation	Other				
	NV	A-1 Concrete	Concrete & Excavation	SBE/MBE				
	NV	MMC	Hydro Excavating	Other				
	NV	Pyrocom	Sprinkler Monitoring Dialer	SBE/WBE				
	NV	Hampton Tedder Electric	Electrical Testing	Other				
	NV	Lone Mountain Excavation	Excavation	Other				
	NV	Live Electric	Electrical	SBE/WBE				
	NV	Westland State	Parking	Other				
	NV	The Tiberti Fence Company	Drilling	SBE				
	NV	Main Electric	Electrical Supplier	Other				
	NV	Codale Energy	Electrical Supplier	Other				
	CA	Industriall Electric Mftg	Electrical Distribution	Other				
	NV	CESS	Generator/PDV's/Transfer Switches	SBE				
1.07	NV	Desert Fire Protection, LP	Fire Protection	Other	\$	14,200,000	\$	2,130,00
	NV	TAB Contractors	Underground Fire Line	Other				
	NV	Joord Construction	GPR & Core Drill	SBE				
	NV	Silver State Marketing Group	Supply bulf Fire Sprinkler Pipe	SBE				
1.08/1.09	NV	Enclos Corp.	Exterior Curtainwall/Ribbon Rainscreen	Other	\$	97,194,122	\$	14,620,33
	NV	Innova Technologies	Structural Engineering/Material Mock- up	SBE/DBE/MBE				
	NV	Union Erectors	Steel Structure & Install Material Mock-up	SBE				
	NV	Affordable Federal Services	Misc. Construction Services	SBE				
	NV	Hershberger Bros Welding	Curtainwall Anchor & Steel Clips	SBE/DVBE				
1.10	NV	KONE	Elevator & Lifts	Other	\$	17,942,010	S	1,435,36
	NV	Hightower Trucking, Inc.	Warehouse/Logistics Support	MBE DBE				
2.01a	NV	Trinity Land Survey	Box Culvert - Survey	SBE/WBE	\$	38,770	s	38,77

Original SBE Commitment %	Cui	rrent Contract \$ Amount			warded SBE Participation	Other	r \$Participation	Ad	tual SBE \$ Paid	Actual Other \$ Paid	
				\$	6,417,307						
15%	\$	87,113,148	2%	\$	11,519,867					\$	4,061,68
1070	•	07,110,140	270	Ť	11,010,001	\$	100,000			Ψ	4,001,00
				\$	126,944		100,000	\$	126,944		
				Ť	383(60.7)	\$	10,450			\$	10,45
				\$	8,860			\$	7,060		
						\$	2,400			\$	1,25
						\$	1,776,973			\$	1,481,62
				\$	129,645			\$	71,700		
						\$	367,541			\$	329,40
				\$	21,367			\$	20,117		
						\$	1,189,376			\$	164,47
						\$	307,535			\$	264,55
						\$	3,770,625			\$	270,62
				\$	1,311,212						
450/		44,000,000	450/	-	0.400.000					0	00.07
15%	\$	14,200,000	15%	\$	2,129,060	\$	115,655			\$	90,67
				\$	940	Þ	110,000				
				\$	155,225						
				- D	155,225						
15%	\$	97,194,122	7%	\$	7,700,000					\$	4,785,34
				\$	14,618			\$	14,618		
				\$	20,717			\$	20,717		
				\$	5,785,000			\$	27,391		
				\$	1,100,000			\$	206,947		
8%	\$	17,942,010	8%	\$	1,435,361					\$	2,640,47
				\$	675,000			\$	140,036		
100%	\$	71,251	100%	\$	71,251			\$	55,367		



cc	State	Subcontractor	Scope of Work	SBE/Other	0	rig Contract \$ Amount		Original SBE Commitment
2.01f	NV	Marnell Masonry	Box Culvert - Masonry	SBE	s	33,198	\$	33,19
2.01h	NV	Sahara Concrete	Box Culvert - Site Concrete, Paving & Hardscapes	SBE	s	3,678,883	s	3,678,88
	NV	CMC Rebar	Box Culvert - Reinforcing (Supply & Install)	Other				
	NV	Nevada Ready Mix	Box Culvert - Concrete Supplier	Other				
	NV	Dielco Crane Services	Box Culvert - Crane Work	Other				
	NV	Merli Concrete Pumping	Box Culvert - Concrete Pump	SBE				
	NV	A-1 Concrete	Demolition	SBE/MBE				
2.01k	NV	The Tiberti Fence Company	Box Culvert - Fence	SBE	s	256,862	S	256,86
4	NV	Flippen's Trenching	143 Holes	SBE				
2.02/2.03	NV	Tab Contractors	Box Culvert /Earthwork/Site Utilities	Other	\$	15,258,168	s	10,707,01
	NV	Brightview Landscape	Box Culvert - Landscape & Irrigation	Other				
	NV	Nelson Hiniker Striping	Stripping/Traffic Control	SBE				
	NV	Sanders Construction	Drilling & Blasting	SBE				
	NV	JS & S Surveying	Land Survey & Construction Staking	SBE/MBE				
	NV	A-1 Concrete Cutting	Core Drilling/Concrete Cutting/Demolition	SBE/MBE				
	NV	M Con, Inc.	Utility Work Installation	SBE/MBE				
	NV	MMC, Inc.	Hydro Excavating/Vactor	Other				
	NV	Nevada Ready Mix	Concrete	Other				
	NV	Nelson Hiniker Striping	Traffic Control	SBE				
	NV	Sticha Inc.	Trucking Materials	Other				
	NV	National Trench Safety	Steel Plates & Shoring	Other				
	МО	Core & Main	Water Materials	Other				

Actual Other \$ Paid	1 %	Actual SBE \$ Paid	Participation		warde Particij	BE %		rent Contract \$ Amount	Original SBE Commitment %
		31,538		198	- 3	00%		33,198	\$ 100%
		3,881,078		237	4,0	00%		4,180,022	\$ 100%
794,60	\$		794,604						
			475,000						
107,72	\$		107,725						
		77,691	9	642	- 5				
		41,383		143	- 13				
		176,752		376	30	00%		312,099	\$ 100%
		8,723		723					
13,057,55	\$	-				9%	Ì	21,882,765	\$ 70%
10,23	\$		21,550						
		38,614		614	2				
		1,502,771		000	1,5				
		17,474		384	28				
		40,890		180	- 4				
		266,760		993	4:				
18,55	\$		18,550						
2,67	\$		2,679						
		3,240		240					
1,08	\$		1,080						
257,59	\$		285,000						
27,99	\$		29,790						



СС	State	Subcontractor	Scope of Work	SBE/Other	Orig Contract \$ Amount	Original SBE \$ Commitment
	NV	Wells Cargo, Inc.	Asphalt Paving	Other		
	NV	Merli Concrete Pumping	Pump Concrete	SBE		
	NV	MMC, Inc.	Hydro Excavating/Pot Holing	Other		
	NV	TAB Contractors	Excavating	Other		
	CA	Viking Drillers, Inc.	Abandonment (4) Monitoring Wells	Other		
	NV	Acme Electric	Remove/Replace Street Lights	Other		
	NV	Boulder Sand & Gravel	Gravel base for concrete & asphalt disposal	SBE		
	NV	Elkhorn Environmental	Trucking/Street Sweeping	SBE		
	NV	Donovan Brothers Trucking	Trucking/Haul-Off	SBE		
	NV	Merli Concrete Pumping	Box Culvert - Concrete Pump	SBE		
	NV	Olson PreCast Company	Install Storm Drain & Sewer MH & Drop Inlets	SBE		
	NV	Armorock, LLC	Manhole Materials	Other		
	NV	Nevada Tap Master	Wet Tap	SBE		
	NV	Nevada Water Trucks	Water Truck	SBE		
	NV	Enco Southwest, Inc.	Pump Controls	SBE		
	NV	M Con, Inc.	Main Water Line	SBE/MBE		
	NV	Ahern Rentals	Equipment Rental	Other		
	NV	MMc Inc.	Vactor/Pothole Services	Other		
	CA	Cashman Equipment Co.	Equipment Rental	Other		
	TX	Aggregate Industries	Type II Supplier	Other		
	МО	Core & Main	Material Supplier	Other		
	NV	National Trench Safety	Shoring/Trench Plates	Other		
	NV	Nevada Ready Mix	Concrete Supplier	Other		

Original SBE Commitment %	Current Contract \$ Amount	SBE %	Awarded SBE \$Participation	Other \$Participation	Actual SBE \$ Paid	Actual Other \$ Paid
				\$ 77,527		\$ 31,108
			\$ 10,000		\$ 639	
				\$ 360,737		\$ 299,836
				\$ 5,000		
				\$ 8,800		\$ 8,800
				\$ 74,561		\$ 74,56
			\$ 357,361		\$ 77,732	
			\$ 2,382,521		\$ 2,180,746	
			\$ 2,518,042		\$ 2,065,424	
			\$ 10,000		\$ 1,827	
			\$ 316,342			
				\$ 211,042		
			\$ 49,895			
			\$ 239,921			
			\$ 208,780			
			\$ 2,178,147		\$ 306,935	
				\$ 8,381		\$ 8,38
				\$ 10,000		\$ 4,800
				\$ 2,268		
				\$ 25,000		\$ 6,54
				\$ 675,000		\$ 119,042
				\$ 25,000		\$ 6,60
				\$ 10,000		\$ 1,534



сс	State	Subcontractor	Scope of Work	SBE/Other	C	Fig Contract S Amount		ginal SBE mmitment
	NV	Rinker Materials	RPC Onsite/Offsite	Other				
	NV	HD Barricade, Inc.	Traffic Control	Other				
	NV	Sticha Inc.	Trucking	Other				
	NV	Las Vegas Paving	Cold Mix	Other				
	CA	HD White Cap	Safety Supplies	Other				
	NV	Olson Precast Company	8" Meter Vaults	SBE				
2.05	CA	Malcolm Drilling	Deep Foundations	Other	\$	8,630,311	s	1,588,17
	NV	CMC Steel	Reinforcing Steel	Other				
	NV	Steel Edge, Inc.	Piles	SBE				
	NV	Precision aggregate Products	Supply Grout for Deep Foundations	SBE				
	NV	Trinity Land Survey	Box Culvert - Survey	SBE/WBE				
	NV	Dielco Crane Service	Crane Lift Services	Other				
	NV	TAB Contractors	Load Haul-off & Dispose ACIP Spoils	Other				
	NV	Fugro USA Land	Osterberg Cell load testing equipment & services	Other				
	NV	Clark Welding & Fabricating	Welding	Other				
	NV	White Cap	General Building Materials	Other				
	NV	United Rentals	Rental Equipment	Other				
	NV	ммс	Potholing/Vac Truck Work	Other				
2.99/3.99	NV	Mortenson/McCarthy	Structural Concrete	Other	\$	128,419,469	\$	19,262,92
3.99a	WI	Gateway Forming Systems	Horizontal Formwork	Other		-		
	NV	Region 9 Safety	Safety Director	SBE/MBE				

Original SBE Commitment %	Current Contract \$ Amount	SBE %	Awarded SBE \$Participation	Other \$Participation	Actual SBE \$ Paid	Actual Other \$ Paid
				\$ 108,450		\$ 23,083
				\$ 2,500		
				\$ 1,394		
				\$ 2,500		\$ 50
				\$ 5,000		\$ 1,14
			\$ 62,997		\$ 20,999	
18%	\$ 11,079,892	25%				\$ 10,037,20
				\$ 2,200,385		\$ 2,200,38
			\$ 457,446		\$ 457,446	
			\$ 2,133,225		\$ 2,133,225	
			\$ 187,619		\$ 187,619	\$ -
				\$ 20,353		\$ 20,35
				\$ 221,790		\$ 221,79
				\$ 205,817		\$ 205,81
				\$ 51,702		\$ 51,70
				\$ 44,503		\$ 44,50
				\$ 20,791		\$ 20,79
				\$ 1,200		
15%	\$ 128,649,716	17%				\$ 12,299,70
				\$ 14,730,932		\$ 6,886,57
			\$ 86,400		\$ 40,485	



сс	State	Subcontractor	Scope of Work	SBE/Other	Orig Contract \$ Amount	Original SBE \$ Commitment
	NV	Pacific Construction Services	Shoring Rental/Lumber	SBE		
3.99b	NV	CMC Rebar	Reinforcing	Other		
- 44	NV	Steel Edge, Inc.	Reinforcing Steel	SBE		
	NV	Precision Aggregate Products	Concrete	SBE		
	NV	Merli Concrete	Concrete Pumping	SBE		
		Penhall Co.	Demolition	Other		
	NV	Jcord	Demolition	SBE		
		CDW Direct, LLC	Technology Equipment	Other		
	NV	Glove Connection	PPE Supplies & Small Tools	SBE		
	NV	Atlas Construction Supply	Column Formwork - Supplies	Other		
	NV	BC Wire Rope & Rigging	Rigging Supplies	SBE		
-	NV	Pacific Construction Services	Lumber - Supplier	SBE		
	NV	Construction Testing Services	Professional Services	Other		
1 2 1	NV	Concrete Accessories	Grout/Concrete - Supplier	SBE		
		Curtis 1000 Inc.	Materials	Other		
		ESCH Construction Supply	Materials	Other		
	NV	FASCO	Materials	SBE		
		Fastenal Company	Materials	Other		
	NV	Fasteners Inc.	Thread Supplier	Other		
	NV	Glove Connection	Safety Equipment	SBE		
	IL	Grainger	Construction Supplies	Other		
	NJ	Hilti	Small Tools & Epoxy	Other		
		KR	Materials	Other		

Original SBE Commitment %	Current Contract \$ Amount	SBE %	Awarded SBE \$Participation	Other \$Participation	Actual SBE \$ Paid	Actual Other \$ Paid
			\$ 550,000		\$ 527,680	
				\$ 17,539,133		\$ 3,570,285
			\$ 5,261,740		\$ 2,222,259	
			\$ 13,256,715		\$ 3,616,924	
			\$ 522,421		\$ 116,970	\$ -
				\$ 500,000		
			\$ 500,000		\$ 306,192	
				\$ 31,243		\$ 10,56
			\$ 147,565		\$ 110,426	
				\$ 1,402,595		\$ 200,37
			\$ 646,731		\$ 197,594	
			\$ 586,032		\$ 448,231	
				\$ 75,455		\$ 12,57
			\$ 6,729		\$ 8,232	
				\$ 3,458		\$ 49
				\$ 900		\$ 17
			\$ 7,000		\$ 2,333	
				\$ 2,438		\$ 34
				\$ 89,770		\$ 34,40
			\$ 170,500		\$ 153,304	
				\$ 490		\$ 26
				\$ 83,484		\$ 17,95
				\$ 600		\$ 16



СС	State	Subcontractor	Scope of Work	SBE/Other		ig Contract Amount	ginal SBE mmitment
	СО	Smalley & Company	Water Stop Supplies	Other			
	NV	White Cap	Materials	Other			
	NV	New Life Office LLC	Workstation Materials	Other			
		Norcen Industries	Materials	Other			
	NV	NOVA Geotechnical & Inspection	Professional Services	Other			
		Office Essentials	Office Supplies	Other			
		Staples	Office Supplies	Other			
- (1)	NV	William Vollmer	Materials	Other			
		RMD KWIKform North America	Materials	Other			
	NV	M.J. Dean Construction	Concrete Forming	Other			
		UFP Chandler, LLC	Materials	Other			
		Uline, Inc.	Materials	Other			
3.04/3.10	NV	Eberhard Southwest Roofing	Roofing & Waterproofing	SBE	s	4,259,219	\$ 4,259,2
	со	Smalley & Company	Waterproofing Materials	Other			
	NV	Construction Sealants Supply	Waterproofing Materials	SBE			
3.08b	NV	McKeon Door of Nevada, Inc.	Operable Field Door Mechanization	Other	\$	475,967	\$ 126,7
	NV	Mojave Electric	Electrical	Other			
	NV	Panelfold, Inc.	Operable Wall	Other			
	NV C	Clear Solutions Group	Material (glass) Supplier	SBE			
			Totals		\$	763,525,349	\$ 127,847,0
			Goal				

Original SBE Commitment %	rrent Contract \$ Amount	SBE %	varded SBE articipation	Othe	er \$Participation		tual SBE \$ Paid	1	Actual Other \$ Paid
				\$	10,532			\$	1,50
				\$	710,537			\$	285,040
				\$	41,552			\$	20,776
				\$	19,268			\$	1,820
				\$	19,500			\$	3,250
				\$	2,000			\$	380
				\$	3,534			\$	2,499
				\$	19,292			\$	2,756
				\$	965,000			\$	267,44
				\$	750,000				
				\$	25,500			\$	6,37
				\$	2,000			\$	1,01
100%	\$ 4,316,800	100%	\$ 3,995,270			\$	221,921		
				\$	30,000			\$	13,07
			\$ 321,530			\$	159,476		
27%	\$ 475,967	27%				\$	- 4		
				\$	29,210				
				\$	26,555				
			\$ 126,735						
17%	\$ 778,692,856	17%	\$ 132,517,063	\$	157,080,584	\$ 2	7,513,167	\$	119,953,90
15%									



Las Vegas Stadium Workforce Utilization Summary

Lewis K Construction	
Modern Demo & Services	
Total for Lewis K Construction	
Geotechnical & Environmental Service	ces
Eagle Drilling Services	1 -4 -
Total for Geotecnical & Environment	al Svs
	-
Nevada Water Truck	
Total for Nevada Water Truck	
Amazon Masonry	
Total for Amazon Masonry	
. July 101 Filliaton masonly	
TAB Contractors - Trailer City	
Mcon	
Acme Electric - Mcon TC	
Olson Precast - Mcon TC	
Nevada Tap Master - Mcon TC	
Merli - Mcon TC	
MMC, Inc.	
A-1 Concrete	
Wells Cargo	
Total for TAB Contractors - Trailer C	ity
	-
Sahara Concrete	
Sahara Concrete CMC Rebar	
Sahara Concrete CMC Rebar Dielco Crane Service	
Sahara Concrete CMC Rebar Dielco Crane Service Merli Concrete	
Sahara Concrete CMC Rebar Dielco Crane Service Merli Concrete A-1 Concrete	
Sahara Concrete CMC Rebar Dielco Crane Service Merli Concrete	
Sahara Concrete CMC Rebar Dielco Crane Service Merli Concrete A-1 Concrete	
Sahara Concrete CMC Rebar Dielco Crane Service Merli Concrete A-1 Concrete Total for Sahara Concrete	
Sahara Concrete CMC Rebar Dielco Crane Service Merli Concrete A-1 Concrete Total for Sahara Concrete Marnell Masonry Total for Marnell Masonry	
Sahara Concrete CMC Rebar Dielco Crane Service Merli Concrete A-1 Concrete Total for Sahara Concrete Marnell Masonry Total for Marnell Masonry	
Sahara Concrete CMC Rebar Dielco Crane Service Merli Concrete A-1 Concrete Total for Sahara Concrete Marnell Masonry Total for Marnell Masonry TAB Contractors - Main Brightview Landscape	
Sahara Concrete CMC Rebar Dielco Crane Service Merli Concrete A-1 Concrete Total for Sahara Concrete Marnell Masonry Total for Marnell Masonry TAB Contractors - Main Brightview Landscape Nelson Hiniker Striping	
Sahara Concrete CMC Rebar Dielco Crane Service Merli Concrete A-1 Concrete Total for Sahara Concrete Marnell Masonry Total for Marnell Masonry TAB Contractors - Main Brightview Landscape Nelson Hiniker Striping Sanders Construction	
Sahara Concrete CMC Rebar Dielco Crane Service Merli Concrete A-1 Concrete Total for Sahara Concrete Marnell Masonry Total for Marnell Masonry TAB Contractors - Main Brightview Landscape Nelson Hiniker Striping Sanders Construction A-1 Concrete	
Sahara Concrete CMC Rebar Dielco Crane Service Merli Concrete A-1 Concrete Total for Sahara Concrete Marnell Masonry Total for Marnell Masonry TAB Contractors - Main Brightview Landscape Nelson Hiniker Striping Sanders Construction A-1 Concrete MMC	
Sahara Concrete CMC Rebar Dielco Crane Service Merli Concrete A-1 Concrete Total for Sahara Concrete Marnell Masonry Total for Marnell Masonry TAB Contractors - Main Brightview Landscape Nelson Hiniker Striping Sanders Construction A-1 Concrete MMC TAB-MMC	
Sahara Concrete CMC Rebar Dielco Crane Service Merli Concrete A-1 Concrete Total for Sahara Concrete Marnell Masonry Total for Marnell Masonry TAB Contractors - Main Brightview Landscape Nelson Hiniker Striping Sanders Construction A-1 Concrete MMC TAB-MMC Mcon	
Sahara Concrete CMC Rebar Dielco Crane Service Merli Concrete A-1 Concrete Total for Sahara Concrete Marnell Masonry Total for Marnell Masonry TAB Contractors - Main Brightview Landscape Nelson Hiniker Striping Sanders Construction A-1 Concrete MMC TAB-MMC Mcon MMC - Mcon	
Sahara Concrete CMC Rebar Dielco Crane Service Merli Concrete A-1 Concrete Total for Sahara Concrete Marnell Masonry Total for Marnell Masonry TAB Contractors - Main Brightview Landscape Nelson Hiniker Striping Sanders Construction A-1 Concrete MMC TAB-MMC Mcon MMC - Mcon Wells Cargo - Mcon	
Sahara Concrete CMC Rebar Dielco Crane Service Merli Concrete A-1 Concrete Total for Sahara Concrete Marnell Masonry Total for Marnell Masonry TAB Contractors - Main Brightview Landscape Nelson Hiniker Striping Sanders Construction A-1 Concrete MMC TAB-MMC Mcon MMC - Mcon Wells Cargo - Mcon Merli - Mcon BC	
Sahara Concrete CMC Rebar Dielco Crane Service Merli Concrete A-1 Concrete Total for Sahara Concrete Marnell Masonry Total for Marnell Masonry TAB Contractors - Main Brightview Landscape Nelson Hiniker Striping Sanders Construction A-1 Concrete MMC TAB-MMC Mcon MMC - Mcon Wells Cargo - Mcon Merli - Mcon BC Viking Drillers, Inc.	
Sahara Concrete CMC Rebar Dielco Crane Service Merli Concrete A-1 Concrete Total for Sahara Concrete Marnell Masonry Total for Marnell Masonry TAB Contractors - Main Brightview Landscape Nelson Hiniker Striping Sanders Construction A-1 Concrete MMC TAB-MMC Mcon MMC - Mcon Wells Cargo - Mcon Merli - Mcon BC Viking Drillers, Inc. Acme Electric	
Sahara Concrete CMC Rebar Dielco Crane Service Merli Concrete A-1 Concrete Total for Sahara Concrete Marnell Masonry Total for Marnell Masonry TAB Contractors - Main Brightview Landscape Nelson Hiniker Striping Sanders Construction A-1 Concrete MMC TAB-MMC Mcon MMC - Mcon Wells Cargo - Mcon Merli - Mcon BC Viking Drillers, Inc.	

			ugh August 2018	
Total	Total	Total	Total	Total
Hours	Minority/Female	Veteran	Minority/Female %	Veteran %
30	30	0	100%	0%
198	198	0	100%	0%
228	228	0	100%	0%
1617		12.7		
0	0	0	0%	0%
110	33	0	30%	0%
110	33	0	30%	0%
		W. F. B. 1		
9,186	5,925	0	64%	0%
9,186	5,925	0	64%	0%
**		-	1000	201
99	99	0	100%	0%
99	99	0	100%	0%
2,439	605	0	25%	0%
		0		
2,333	2,076	0	89%	0%
27	12	0	44%	0%
91	91	0	100%	0%
2	2	0	100%	0%
4	0	0	0%	0%
7	7	0	100%	0%
4	4	0	100%	0%
88	44	0	50%	0%
4,993	2,838	0	57%	0%
20,393	19,492	0	96%	0%
	3,474		75%	0%
4,622 379		0	0%	0%
	0		0%	
297	0	0		0%
1,175	593	0	50%	
26,865	23,558	0	88%	0%
139	47	0	34%	0%
139	47	0	34%	0%
133	4/		34 70	076
64,485	27,515	119	43%	0%
100	100	0	100%	0%
202	103	0	51%	0%
3,648	2,254	0	62%	0%
341	202	0	59%	0%
3,984	3,847	0	97%	0%
6	6	0	100%	0%
3,031	2,819	0	93%	0%
1,106	1,093	0	99%	0%
184	108	0	59%	0%
4	0	0	0%	0%
4	0	0	0%	0%
823	466	0	57%	0%
10	0	0	0%	0%
135	69	0	51%	0%
133	38,580	119	49%	0%

Workforce Utilization

Southland - TC
Lone Mountain - Southland
Total for Southland - TC
Gephart-Morse, LLC
Morse Electric - GM
A-1 Concrete - Morse
MMC - A-1 Morse
Lone Mountain - Morse
Live Electric - Morse
Gephart Electric - GM
Total for Gephart-Morse, LLC
The Tiberti Fence
Flippins
Total for Tiberti Fence
Malcolm Drilling
CMC Rebar
Clark Welding & Fabricating
Dielco Crane
MMC
Total for Malcolm Drilling
Monton on IMa Conthu
Mortenson McCarthy
Merli Concrete Pumping CMC Rebar
Gateway Concrete
Jcord
Silver Star Ready Mix
MJ Dean
Total for Mortenson McCarthy Joint Venture
Eberhard SW Roofing
Total for Eberhard Southwest Roofing
Harris
Maui One
Lone Mountain
Total for Harris
Merrill Steel
Derr & Isbell
Union Erectors
Total for Merrill Steel
France
Enclos Total for Enclos
Total for Enclos
KONE
Total for KONE
Desert Fire Protection
TAB
Total for Desert Fire
TOTAL HOURS

473	191	0	40%	0%
614	152	0	25%	0%
1,087	343	0	32%	0%
.,		1		
0	0	0	0%	0%
22,755	16,260	3,043	71%	13%
664	293	24	44%	4%
52	52	0	100%	0%
8,480	3,544	0	42%	0%
98	98	0	100%	0%
0	0	0	0%	0%
32,049	20,246	3,067	63%	10%
	•			
1,250	929	142	74%	11%
77	25	0	32%	0%
1,327	954	142	72%	11%
18,088	6,022	0	33%	0%
2,913	2,030	0	70%	0%
144	76	0	53%	0%
108	0	0	0%	0%
5	5	0	100%	0%
21,258	8,133	0	38%	0%
	·			
136,147	101,390	7,139	74%	5%
566	114	0	20%	0%
98,004	82,545	112	84%	0%
68,999	49,577	2,733	72%	4%
2,759	1,812	0	66%	0%
4,217	1,917	59	45%	1%
314	218	0	69%	0%
311,005	237,572	10,042	76%	3%
	,			
3,487	3,466	0	99%	0%
3,487	3,466	0	99%	0%
9,499	2,875	729	30%	8%
2,806	1,760	0	63%	0%
3,285	1,083	0	33%	0%
15,589	5,717	729	37%	5%
0	0	0	0%	0%
7,543	2,192	0	29%	0%
84	0	0	0%	0%
7,627	2,192	0	29%	0%
30	0	0	0%	0%
30	0	0	0%	0%
10	0	0	0%	0%
10	0	0	0%	0%
0	0	0	0%	0%
109	101	0	93%	0%
109	101	0	93%	0%
513,257	350,030	14,098	68%	3%
		Goal	38%	



COMMUNITIES IN SCHOOLS - ROBERT TAYLOR ELEMENTARY RESOURCE ROOM

Robert Taylor Elementary is a high-need, Title 1 school with 94% of the student population on free and reduced lunch. The Raiders provided a sports/playground equipment, backpacks, school supplies, emergency food and hygiene kits, clothing, shoes, alarm clocks and other items where students in need can find resources to succeed. The room will also serve as the school's Accelerated Reading Program, and the Raiders are providing incentives for academic achievements.

In addition, the Raiders donated \$35,000 to CIS to fund four more resource rooms to empower success for all students by removing barriers for at-risk youth at the schools they serve. CIS provides an on-site site-coordinator to run the resource room and connect students and their families to community resources such as health care, counseling, and job services.

Immediately following the resource room reveal and check presentation, Robert Taylor Elementary School 3rd grade students participated in a Raiders-run youth football camp to encourage the PLAY 60 message of being active for 60 minutes every day.



RAIDERS SUPPORT HIGH SCHOOL FOOTBALL IN OAKLAND AND LAS VEGAS

In a continuing commitment to the community, the Oakland Raiders lent support to high school football programs in Oakland and Las Vegas as they kicked off their respective 2018 schedules.

As part of the special High School Football Kickoff Kit initiative, the Raiders for the second straight year assisted in launching the football season at Oakland Athletic League and Clark County schools by providing customized banners, cheer cards, eye black, sweatbands, bows for cheerleaders and quarterback towels.

The Raiders supported kickoff events at Oakland High in Oakland and Foothill High in Henderson, NV when Raiders Alumni and Raiderettes were on-hand to assist with pregame activities. Raiders Alumnus Raymond Chester participated in the coin toss at Oakland High while Alums Napoleon McCallum and Chris McLemore were involved in the coin toss at Foothill High.









IN THE COMMUNITY

RAIDERS THANK FIRST RESPONDERS

The Oakland Raiders, Las Vegas Metropolitan Police Department and Clark County Fire Department gathered to bring the community together in recognition of One October.

As a token of appreciation for the valiant efforts displayed by first responders every day, Raiders players as well as the Raiderettes provided lunch and spent quality time with hundreds of Las Vegas police and fire staff during a meet-and-greet at the Las Vegas Metropolitan Police Department's main headquarters.

Raiders safety Erik Harris and linebackers Marguel Lee and Kyle Wilber traveled to Las Vegas on their only day off during the week to show their support and offer thanks to the people they all described as "our true heroes."





TRAINING CAMP & YOUNTVILLE

Over the Summer, the Raiders Foundations hosted the following events:

Training Camp - During training camp in Napa, the Foundation hosted active service members from Travis Air Force Base, US Army Camp Parks, USO Bay Area, and the US Coast Guard in Alameda. Over the course of two days, 167 service members came out to training camp to watch the Raiders scrimmage against the Lions.

Yountville - For the 19th year, Raider alumni visited Yountville Veterans Home near Napa. This year, 3 alumni visited with over 100 Yountville residents during the residents' dinner hour. Alumni stopped by each table to thank the veterans for their service, distributed Raiders caps, and sign autographs.



Photo: Property o



FOUNDATION

EARTHCAM VIEW - OCTOBER 15, 2018





ADDITIONAL INFORMATION / UPDATES

StadCo has, and continues to, comply with Section 35 (2)(c) and 35 (2)(e) of the Act as evidenced by JLL's Report.

In accordance with Section 31- (c)(1)(2)(3) of the Act, Mortenson | McCarthy Las Vegas Stadium, A Joint Venture is following the process described below to verify the payment of applicable prevailing wages.

Contractors that are awarded construction contracts for the work are required to follow the NRS 338 requirements outlined in the Act. This section pertains to the prevailing wage for public works projects as governed by the Nevada Labor Commissioner.


Mortenson | McCarthy has implemented LCPTracker Construction Certified Payroll—Labor Compliance Software which is a widely recognized tracking and certification software for prevailing wage projects. Mortenson | McCarthy maintains and updates the required prevailing wage rates in the database, based on those published by the Nevada Labor Commissioner's website. All contractors that have received a construction contract and are subject to the prevailing wage requirements are required to report payroll hours and wages for designated workers through this system. The contractor's entries into this system verifies compliance with wages and fringes as noted in the NRS 338 requirements.



Panorama from Main Concourse level looking West.

As of the first week in October, 2018, approximately 43,000 out of 104,708 cubic yards of concrete have been poured. The 20th mezzanine deck was poured on September 21, 2018, completing the decks on that level. Seventeen have been completed for Main Concourse as of October 12. Core towers 2 and 3 are complete; additional cores continue to rise around the building, most notably cores 1 and 4. Precast stadia erection began on September 24 - 140 pieces have been set thus far. Structural steel truss column erection began on September 25.






Steel truss columns are being set along the northeast side of the building.



All photographs appearing in this document are the property of LV Stadium Events Company, LLC. They are protected by U.S. Copyright Laws, and are not to be shared or reproduced in any way without the written permission of LV Stadium Events Company, LLC. Copyright 2018 LV Stadium Events Company, LLC. All Rights Reserved.



Right: Precast stadia erection began on September 24, 2018. Top: Precast stadia placed along North end of the bowl.



Core 3 has been topped out.